

Political Opinion Barometer





Centre d'Estudis d'Opinió





Contents

- **1. Technical specifications**
- 2. Main results

Press report based on the results of the Political Opinion Barometer. 2nd wave 2017

corresponding to the Register of Opinion Studies number 857





Summary

Level of confidence:	95%
Variance:	p=q=50%
Sample size:	1,500 individuals
Sampling error:	<u>+</u> 2.53%

Scope: Catalonia

Univers: Spanish citizens of 18 years of age and more who live in Catalonia

Method of data collection:

Computer Assisted Personal Interview (CAPI)

Sampling procedure:

Stratification by province and town size, with selection of last sample units (individuals) using sex, age and place of birth crossed quotas.

Town size is divided into 6 categories:

- less or equal to 2,000 inhabitants
- from 2,001 and 10,000 inhabitants
- from 10,001 and 50,000 inhabitants
- from 50,001 and 150,000 inhabitants
- from 150,001 and 1,000,000 inhabitants
- more than 1 million inhabitants

To calculate the quotas we use the official statistics from the *Padró continu de població* from the year 2016. The age quotas correspond to the following intervals:

- 18 to 24 years of age
- 25 to 34 years of age
- 35 to 49 years of age
- 50 to 64 years of age
- 65 and more years of age



Sample size:

1,500 interviews with the following territorial distribution:

- Barcelona 1.121
- Girona 140
- Lleida 85
- Tarragona 154

Allocation:

Proportional

Sampling error:

The overall margin of error of the survey is \pm 2.53%, for a confidence level of 95% (1.96 sigma) and under the assumption of maximum indetermination (p=q=50%). In each province the margins of error are:

- Barcelona <u>+</u> 2.93%
- Girona <u>+</u> 8.28%
- Lleida <u>+</u> 10.63%
- Tarragona <u>+</u> 7.90%

Fieldwork:

The fieldwork has been performed by GESOP. Gabinet d'Estudis Socials i Opinió Pública SL, from the 26th of June to the 11st of July 2017.



Methodological note:

1. Some trend figures presented in this abstract refer to a telephone survey (CATI) performed in December 2016, the Survey about the Catalan political situation, 2016.

2. Given that we have only drawn a sample from the population (those over 17 years of age, living in Catalonia and with Spanish citizenship), all results are subject to a sampling error, meaning that not all the differences in the same questions with respect to other waves of the Barometer are statistically significant.

For instance, in a survey question where the 50 % (the worst case scenario in terms of the margin of error) gives a particular response, with a sample of 1,500 interviewees, the "true" value in the population would fall into the range of +2,53 of the results in the sample, this is, in between 47.47% and 52.53%.

The subsamples in two-way tables are subject to an even larger margin of error. Therefore, the conclusions that could be drown have to be taken with caution.

3. When presenting results of questions 37 and 38 we have grouped the different political parties or coalitions from the point of view of parlamentary groups appeared after the 27th of September elections to the Catalan Parliament 2015. The results of this grouping are:

Junts pel Sí = CDC + ERC + Junts pel Sí + Democràcia I Llibertat + PDeCAT Catalunya sí que es pot = ICV-EUIA + Podemos + Barcelona en comú + Catalunya sí que es pot

4. With respect to questions 39 and 40 about vote intention to the Congreso de los Diputados the grouping has been the following:

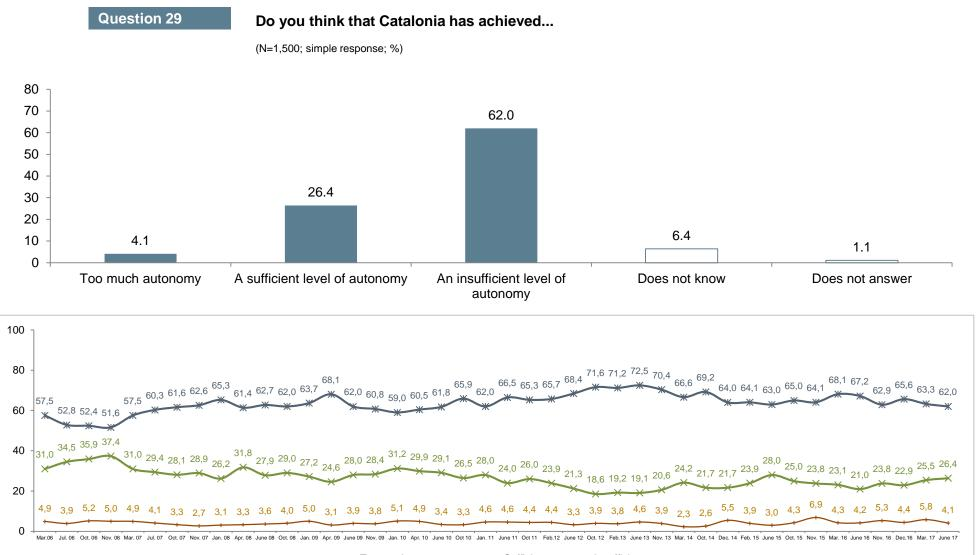
En comú Podem = ICV-EUiA + Podemos + Cat. Sí que es pot + Barcelona en comú + En comú Podem Convergència Democràtica de Caralunya = CDC + Democràcia i Llibertat + PDeCAT for vote recall PDeCAT = CDC + Democràcia i Llibertat + PDeCAT for vote intention



Press report, Political Opinion Barometer (BOP). 2nd wave 2017

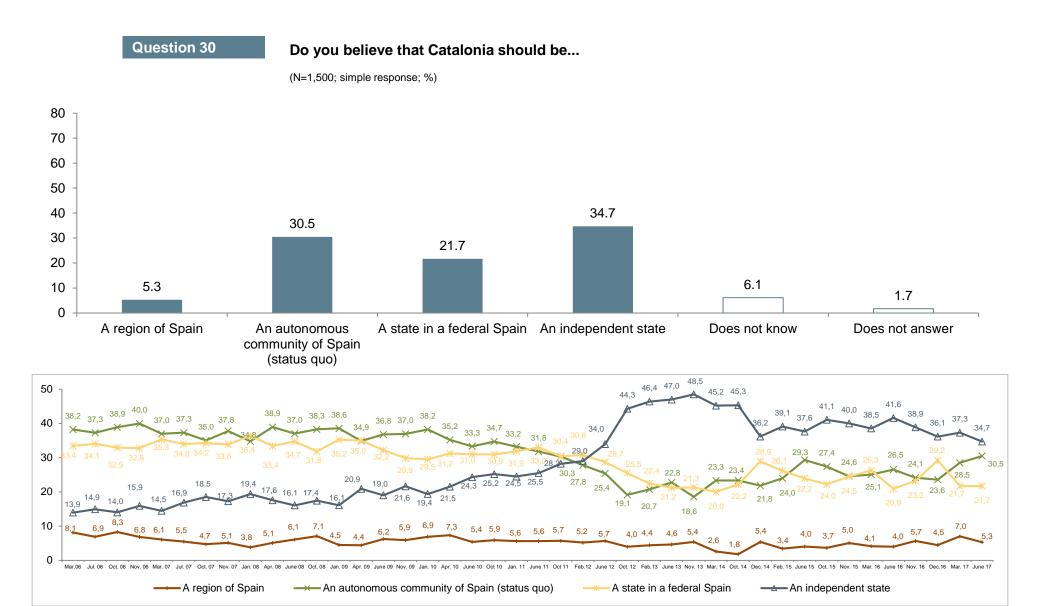


Relations between Catalonia and Spain



—— Too much autonomy ——— Sufficient ——— Insufficient







Question 30

Do you believe that Catalonia should be...

(N=1,500; simple response; %)

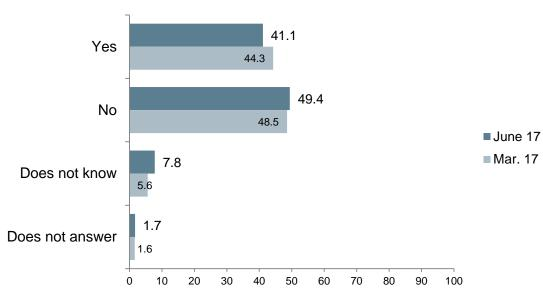
		Catalonia-	Spain relations	hip by vote	e intention to	the Catalan	Parliament
		Junts,	C Ciutadans	PS C	CATALUNYA SÍ QUE ES POT		* <u>=cup</u>
A region of Spain	5.3	0.2	14.3	8.8	1.6	23.7	0.0
An Autonomous Community of Spain	30.5	2.8	63.6	45.9	31.9	64.4	1.9
A State within a federal Spain	21.7	12.0	14.3	37.1	40.1	6.8	15.4
An independent State	34.7	83.3	5.2	5.0	15.4	0.0	82.7
Does not know	6.1	1.6	2.6	2.5	9.9	5.1	0.0
Does not answer	1.7	0.0	0.0	0.6	1.1	0.0	0.0
Real base	1500	426	77	159	182	59	52

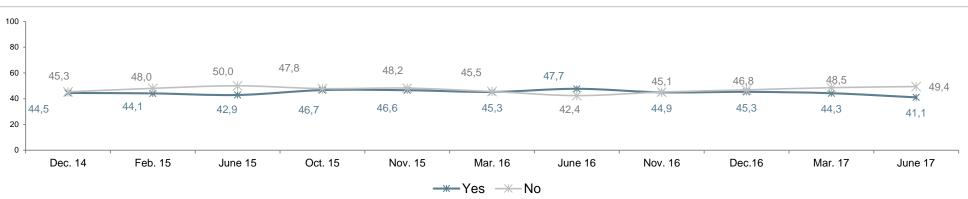
(*) Non-significant results



Question 31

And more precisely, "Do you want Catalonia to become an independent State?"





(N=1,500; simple response; %)



Question 31

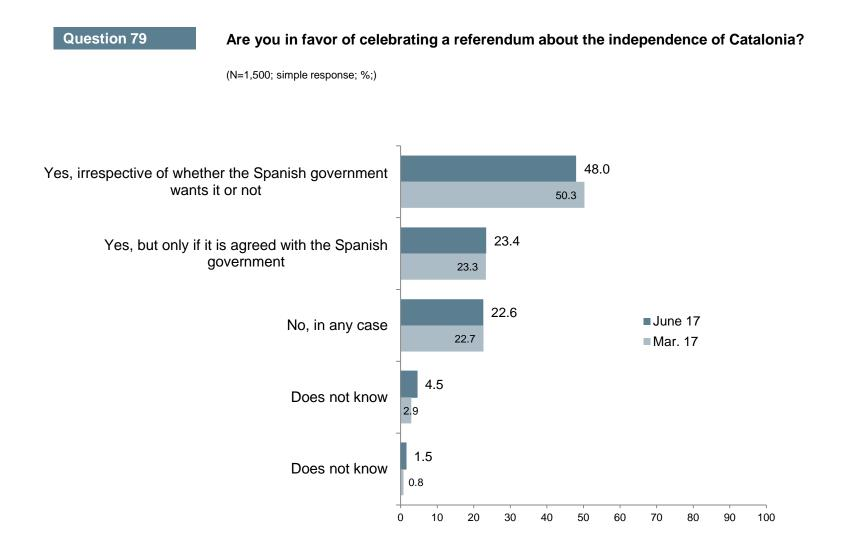
And more precisely, "Do you want Catalonia to become an independent State?"

(N=1,500; simple response; %)

		Vote recall to the Catalan Parliament								
		Junts, persi	Ciutadans	PSC	CATALUNYA SÍ QUE ES POT	CATALA	* <u>Ecup</u>			
Yes	41.1	92.7	6.5	9.4	25.3	5.1	88.5			
No	49.4	5.2	89.6	83.6	60.4	8 9 .8	9.6			
Do not know	7.8	2.1	3.9	6.3	13.2	5.1	1.9			
Do not answer	1.7	0.0	0.0	0.6	1.1	0.0	0.0			
Real base	1500	426	77	159	182	59	52			

(*) Non-significant results







Question 79

Are you in favor of celebrating a referendum about the independence of Catalonia?

(N=1,500; simple response; %;)

	Position on the referendum by vote intention to the Catalan Parliamen							
		Thatse	Ciutadans	PS C	CATALUNYA SÍ QUE ES POT		* <u>Cup</u>	
Yes, irrespective of whether the Spanish government wants it or not	48.0	91.3	7.8	17.0	45.6	5.1	92.3	
Yes, but only if it is agreed with the Spanish government	23.4	7.7	35.1	38.4	30.2	28.8	5.8	
No, in any case	22.6	0.5	55.8	37.1	19.8	64.4	0.0	
Does not know	4.5	0.5	1.3	6.9	3.8	1.7	0.0	
Does not answer	1.5	0.0	0.0	0.6	0.5	0.0	1.9	
Real base	1500	426	77	159	182	59	52	

(*) Non-significant results

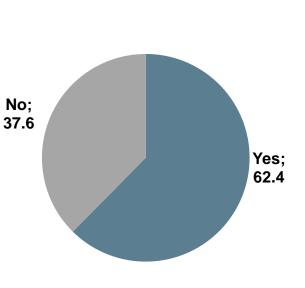


Question 81

The Government of the Generalitat de Catalunya has convened, the 1th of October, without the agreement of the Spanish Government, a referendum to decide about the independence of Catalonia, with the following question: "Would you like Catalonia to become an independent state in the form of a republic?". In this referendum, what will you do?

(N=1,500; simple response; %;)

R	esults of th	ne referendum a	ccording to dec	lared behavior %	(*)	
	Ν	% Total	Participation	participation	VV	% VV
Would vote YES	585	39.00		57.8	92.6	62.4
Would vote NO	352	23.47		34.8	92.0	37.6
Blank	44	2.93	67.5	4.3		100.0
Null	20	1.33		2.0		
Other responses	11	0.73		1.1		
Abstain	271	18.07		100.0		
Does not know	171	11.40				
Does not answer	46	3.07				
TOTAL	1500	100.00				



Participation: 67.5 %



Question 81

The Government of the Generalitat de Catalunya has convened, the 1th of October, without the agreement of the Spanish Government, a referendum to decide about the independence of Catalonia, with the following question: "Would you like Catalonia to become an independent state in the form of a republic?". In this referendum, what will you do?

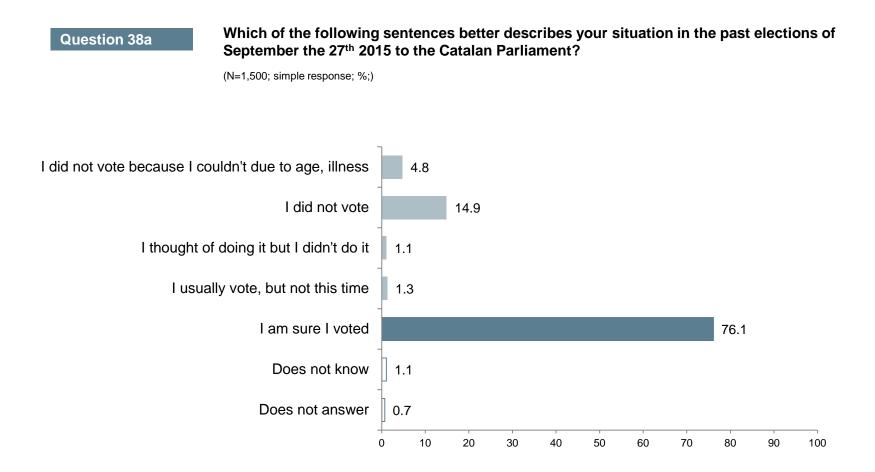
(N=1,500; simple response; %;)

	Position on the referendum by vote intention to the Catalan Parliament							
		Junts	🖻 Ciutadans	PS C	CATALUNYA SÍ QUE ES POT	CATALA		
Would vote in favor of independence	39.0	89.2	6.5	11.3	23.6	3.4	90.4	
Would vote against independence	23.5	1.2	45.5	49.1	29.7	57.6	1.9	
Other responses	0.7	0.5	0.0	0.0	1.1	1.7	0.0	
Blank vote	1.3	0.0	1.3	1.9	2.2	0.0	0.0	
Null vote	2.9	1.2	2.6	1.9	4.9	3.4	1.9	
Abstain / would not go to vote	18.1	3.1	39.0	28.3	19.8	28.8	1.9	
Undecided	11.4	4.5	5.2	6.9	17.0	3.4	3.8	
Does not answer	3.1	0.5	0.0	0.6	1.6	1.7	0.0	
Real base	1500	426	77	159	182	59	52	

(*) Non-significant results



Elections to the Catalan Parliament: vote recall



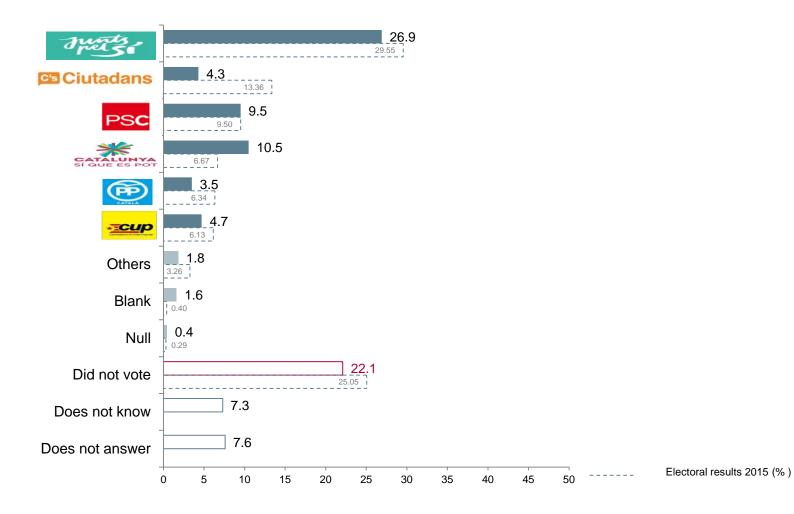


Elections to the Catalan Parliament: vote recall

Question 38b

Could you tell me what party or coalition did you vote for in the past elections of September the 27th 2015 to the Catalan Parliament?

(N=1,500; simple response; %;)





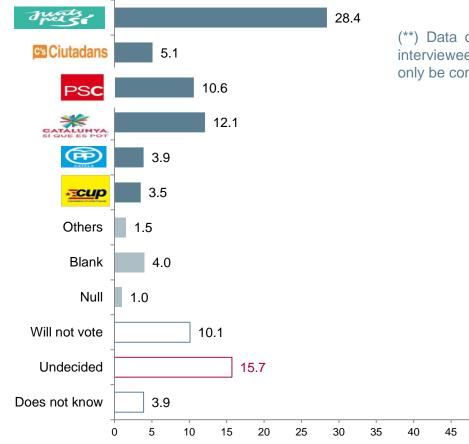
Elections to the Catalan Parliament: vote intention

Question 37

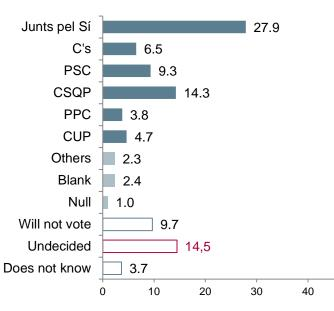
If elections to the Catalan Parliament were to be held tomorrow, what party or coalition would you vote for?

50

(N=1,500; simple response; %;)



(**) Data on vote intention are the spontaneous opinion expressed by the interviewees. It is not an estimate of electoral outcomes and, therefore, it can only be compared to analogous data from previous surveys.

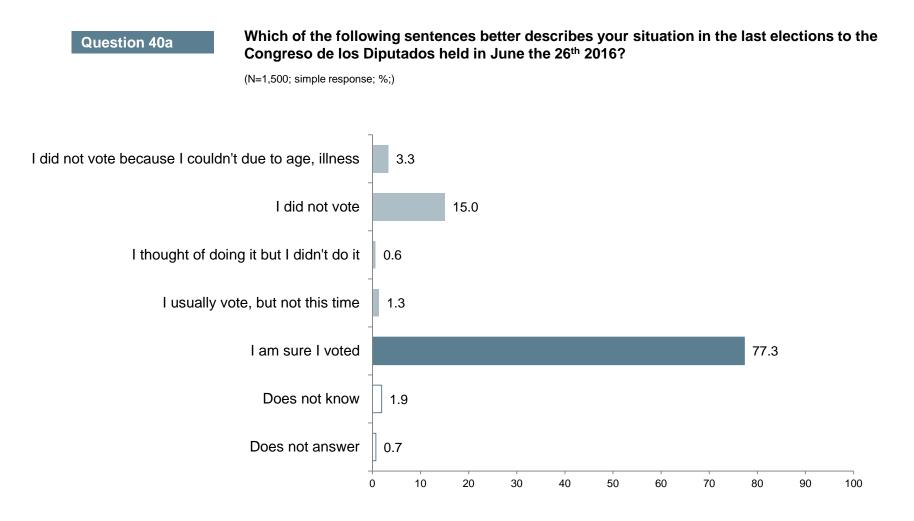


Barómetro anterior

50



Elections to the Congreso de los Diputados: vote recall





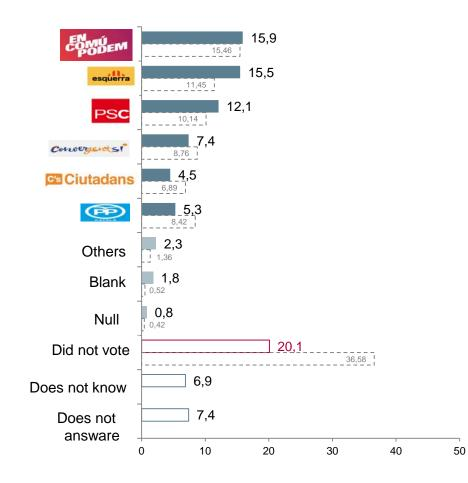
Electoral behavior 21

Elections to the Congreso de los Diputados: vote recall

Question 40

Could you tell me what party or coalition did you vote for in the last elections to the Congreso de los Diputados held in June the 26th 2016?

(N=1,500; simple response; %;)



Electoral results 2016 (%)



Electoral behavior 22

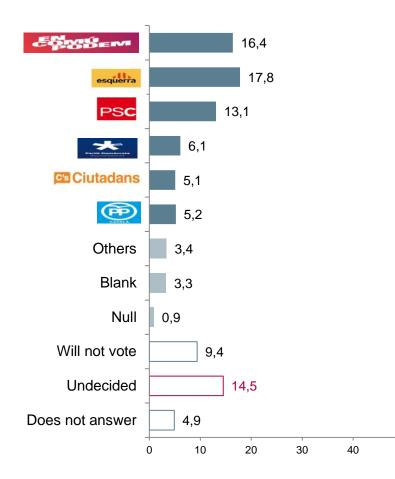
Elections to the Congreso de los Diputados: vote intention

Question 39

If elections to the Congreso de los Diputados were to be held tomorrow, what party or coalition would you vote for?

(N=1,500; simple response; %;)

50



(**) Data on vote intention are the spontaneous opinion expressed by the interviewees. It is not an estimate of electoral outcomes and, therefore, it can only be compared to analogous data from previous surveys.



Cross-tabulation of vote recall and vote intention to the elections of the Parliament of Catalonia.

					Vote recall	to the Cat	alan Parlia	ament 2015			
		Therese	Ciutadans	PS C	CATALUNYA SÍ QUE ES POT		* <u>=cup</u>	Rest (*)	Did not vote	Dk/Na	Total
	Junts	84.9	0.0	2.1	2.5	0.0	18.6	14.3	10.9	9.0	28.4
nent	Ciutadans	0.5	67.7	2.1	0.6	3.8	0.0	3.6	6.0	1.3	5.1
Parliament	PSC	1.5	7.7	68.3	5.7	1.9	1.4	3.6	9.7	2.7	10.6
Catalan I	CATALUNYA SI QUE ES POT	2.0	1.5	4.2	76.4	0.0	14.3	0.0	8.2	4.5	12.1
		0.0	4.6	0.0	0.0	77.4	0.0	1.8	3.3	1.3	3.9
Vote intention to the	<u>∗≡cup</u>	0.7	0.0	0.7	0.6	0.0	55.7	0.0	1.8	0.9	3.5
intent	Rest (*)	2.2	4.6	2.8	3.2	3.8	1.4	53.6	9.4	5.8	6.5
Vote	Will not vote	1.7	7.7	7.0	0.6	1.9	1.4	3.6	31.7	9.0	10.1
	Dk/Na	6.5	6.2	12.7	10.2	11.3	7.1	19.6	19.0	65.5	19.7
	Total Real base (*) Others+null+blank	100.0 403	100.0 65	100.0 142	100.0 157	100.0 53	100.0 70	100.0 56	100.0 331	100.0 223	100.0 1500



Cross-tabulation of vote recall and vote intention to the elections of the Congreso de los Diputados.

				Vo	ote recall t	o the Congreso	de los D	iputados 20	16		
		EN COMÚ PODEM	esquerra	PS C	Partit Democrata	C Ciutadans	P	Rest (*)	Did not vote	Dk/Na	Total
SO	EN MÚ COMÚEM	79.5	3.9	2.8	0.9	3.0	2.5	2.7	9.3	3.3	16.4
Diputados	esquerra	2.5	82.8	3.3	18.0	0.0	0.0	6.8	7.9	6.0	17.8
los	PS C	3.3	1.7	72.9	0.9	4.5	0.0	5.5	10.9	5.6	13.1
eso de	Partil Chemoderate Machine Chemoderate	0.4	1.3	0.6	62.2	0.0	0.0	0.0	3.6	2.8	6.1
Congreso	Ciutadans	0.8	0.0	2.2	0.0	80.6	7.6	4.1	2.0	0.5	5.1
	CATALÀ	0.0	0.0	1.1	0.9	3.0	77.2	0.0	3.0	1.4	5.2
Vote intention to the	Rest (*)	2.5	5.6	1.1	5.4	1.5	0.0	57.5	8.9	7.4	7.5
ote inte	Will not vote	0.8	2.6	3.3	3.6	0.0	1.3	8.2	34.4	5.6	9.4
×	Dk/Na	10.0	2.1	12.7	8.1	7.5	11.4	15.1	19.9	67.4	19.4
	Total Real base (*) Others+null+blank	100.0 239	100.0 233	100.0 181	100.0 111	100.0 67	100.0 79	100.0 73	100.0 302	100.0 215	100.0 1500



	Direct vote intention	Vote estimate		Results 2015	
-	(in %)	(in % over valid vote)	Sits estimate	%VV	sits
Junts pel Sí	28.40	39.3	60-63	39.59	62
C's	5.13	15.4	20-22	17.90	25
PSC	10.60	14.3	17-20	12.72	16
CSQP	12.13	12.4	15-17	8.94	11
PP	3.93	9.8	11-13	8.49	11
CUP	3.47	5.4	6-8	8.21	10
Others	1.53	2.8		3.63	
Blank vote	4.00	0.6		0.53	
Null vote	1.00			'	
Abstention ("will not vote"+"cannot vote")	10.13				
Undecided	15.73	Part.	68%		
Does not answer	3.93				



BOP-2 nd wave 2017						
	Direct vote intention	Vote estimate		Results	2016	
	(in %)	(in % over valid vote)	Sits estimate	%VV	sits	
En Comú Podem	16.40	23.9	11-12	24.53	12	
ERC	17.80	21.8	12-13	18.18	9	
PDeCAT	6.07	11.2	6-7	13.90	8	
PSC	13.13	16.6	7-9	16.10	7	
PP	5.20	12.5	5-6	13.36	6	
Cs	5.07	10.1	3-5	10.94	5	
Others	3.40	3.1		2.16		
Blank vote	3.27	0.8		0.83		
Null vote	0.87					
Abstention ("will not vote"+"cannot vote")	9.40	Dort	690/			
Undecided	14.47	Part.	00%			
Does not answer	4.93					