

Political Opinion Barometer











Contents

- 1. Technical specifications
- 2. Main results



Technical specifications

Press report, Public Opinion Barometer (BOP). 2nd wave 2016





Summary

Level of confidence:95%Variance:p=q=50%Sample size:1,500 individualsSampling error:± 2.53%

Scope: Catalonia

Univers: Spanish citizens of 18 years of age and more who live in Catalonia

Method of data collection:

Computer Assisted Personal Interview (CAPI)

Sampling procedure:

Stratification by province and town size, with selection of last sample units (individuals) using sex, age and place of birth crossed quotas.

Town size is divided into 6 categories:

- less or equal to 2,000 inhabitants
- from 2,001 and 10,000 inhabitants
- from 10,001 and 50,000 inhabitants
- from 50,001 and 150,000 inhabitants
- from 150,001 and 1,000,000 inhabitants
- more than 1 million inhabitants

To calculate the quotas we use the official statistics from the *Padró continu de població* from the year 2014. The age quotas correspond to the following intervals:

- 18 to 24 years of age
- 25 to 34 years of age
- 35 to 49 years of age
- 50 to 64 years of age
- 65 and more years of age





Sample size:

1,500 interviews with the following territorial distribution:

Barcelona	1.118
Girona	140
• Lleida	85
Tarragona	157

Allocation:

Proportional

Sampling error:

The overall margin of error of the survey is \pm 2.53%, for a confidence level of 95% (1.96 sigma) and under the assumption of maximum indetermination (p=q=50%). In each province the margins of error are:

 Barcelona 	<u>+</u> 2.93%
Girona	<u>+</u> 8.28%
• Lleida	<u>+</u> 10.63%
Tarragona	<u>+</u> 7.82%

Fieldwork:

The fieldwork has been performed by Institut Opinòmetre SL, from the 28th of June to the 13th of July 2016.





Methodological note:

- 1. Some trend figures presented in this abstract refer to a telephone survey (CATI) performed in December 2015, the Survey about the Catalan political situation, 2015.
- 2. Given that we have only drawn a sample from the population (those over 17 years of age, living in Catalonia and with Spanish citizenship), all results are subject to a sampling error, meaning that not all the differences in the same questions with respect to other waves of the Barometer are statistically significant.

For instance, in a survey question where the 50 % (the worst case scenario in terms of the margin of error) gives a particular response, with a sample of 1,500 interviewees, it is 95% sure that the "true" value in the population falls into the range of $\pm 2,53$ of the results in the sample, this is, in between 47.47% and 52.53%.

The subsamples in two-way tables are subject to an even larger margin of error. Therefore, the conclusions that could be drown have to be taken with caution.

3. When presenting results of questions 37 and 38 we have grouped the different political parties or coalitions from the point of view of parlamentary groups appeared after the 27th of September elections to the Catalan Parliament. The results of this grouping are:

Junts pel Sí = CDC + ERC + Junts pel Sí Catalunya sí que es pot = ICV-EUiA + Podemos + Barcelona en comú + Catalunya sí que es pot

4. With respect to questions 39 and 40 about vote intention to the Congreso de los Diputados the grouping has been the following:

Democràcia I Llibertat = CDC + ERC + Democràcia I Llibertat + Reagrupament En comú Podemos = ICV-EUiA + Podemos + Cat. Sí que es pot + Barcelona en comú + En comú Podem

And forJune 2016:

Convergència Democràtica de Caralunya = CDC + Democràcia i Llibertat En comú Podem = ICV-EUiA + Podemos + Catalunya sí que es pot + Barcelona En Comú + En Comú Podem



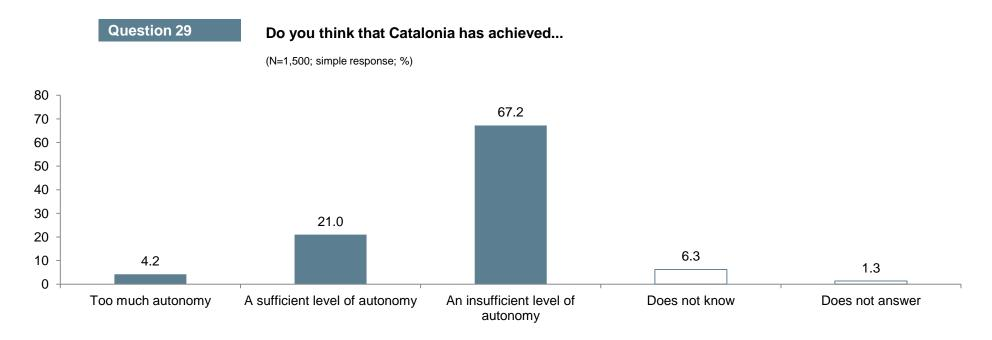
Main results

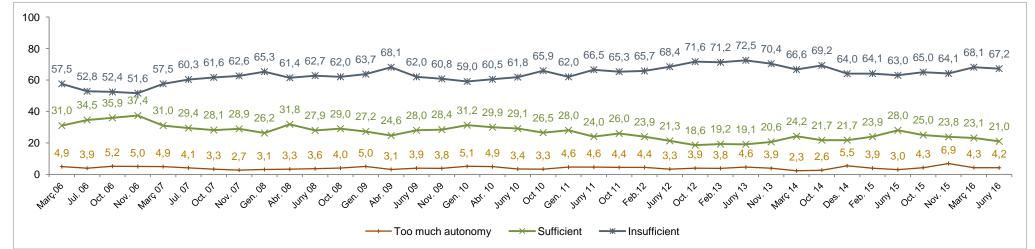
Press report, Political Opinion Barometer (BOP). 2nd wave 2016





Relations between Catalonia and Spain

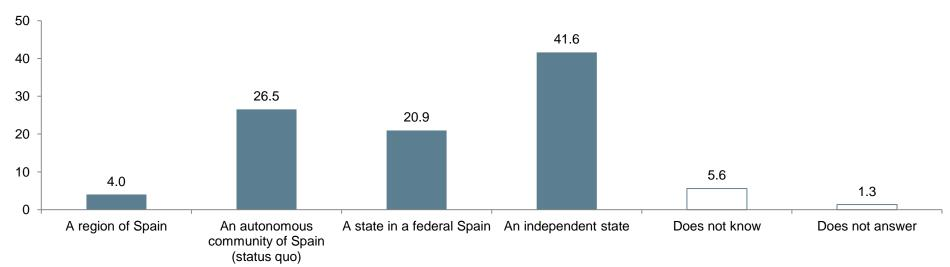


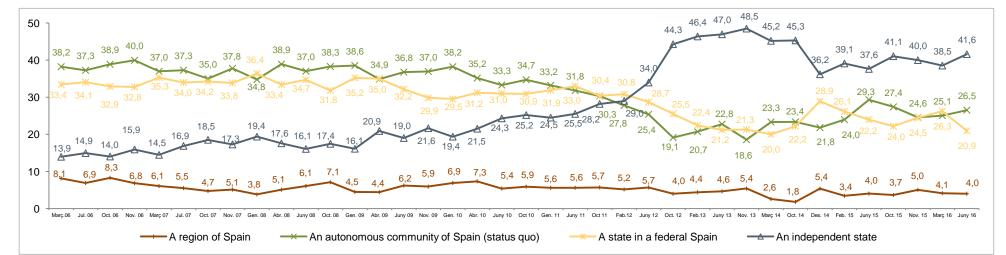






Question 30 Do you believe that Catalonia should be...











Question 30

Do you believe that Catalonia should be...

		Catalonia-Spain relationship by vote intention to the Catalan Parliament							
		Junts,	Ciutadans	PS C	CATALUNYA SÍ QUE ES POT	(ATALA	<u>∗<u>∓</u>cup</u>		
A region of Spain	4.0	0.4	7.1	6.5	3.6	22.6	0.0		
An Autonomous Community of Spain	26.5	3.3	64.7	44.4	24.9	71.7	2.7		
A State within a federal Spain	20.9	10.0	21.2	40.5	42.6	1.9	4.0		
An independent State	41.6	83.4	0.0	4.6	20.1	3.8	86.7		
Does not know	5.6	2.7	5.9	3.9	8.4	0.0	4.0		
Does not answer	1.3	0.2	1.2	0.0	0.4	0.0	2.7		
Base real	1500	511	85	153	249	53	75		

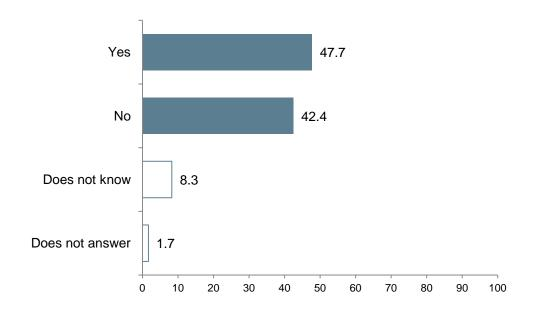
^(*) Non-significant results

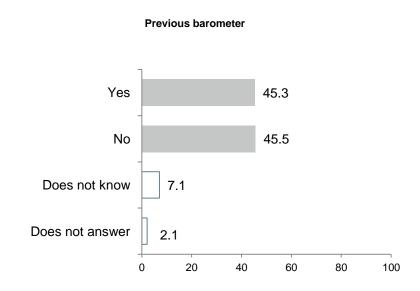




Question 31

And more precisely, "Do you want Catalonia to become an independent State?"











Question 31

And more precisely, "Do you want Catalonia to become an independent State?"

(N=1,500; simple response; %)

		Vote intention to the Catalan Parliament							
		Junts,	Ciutadans	PS C	CATALUNYA SÍ QUE ES POT	CATALA	* <u>Ecup</u>		
Yes	47.7	90.4	3.5	7.8	30.5	3.8	89.3		
No	42.4	5.9	91.8	83.7	55,0	90.6	2.7		
Does not know	8.3	3.5	4.7	7.2	12,0	5.7	6.7		
Does not answer	1.7	0.2	0.0	1.3	2.4	0.0	1.3		
Base real	1500	511	85	153	249	53	75		

(*) Non-significant results

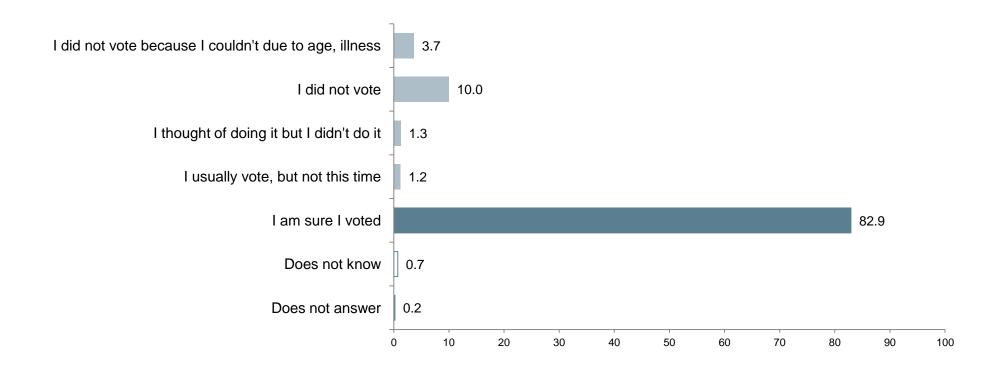




Elections to the Catalan Parliament: vote recall

Question 38a

Which of the following sentences better describes your situation in the past elections of September the 27th to the Catalan Parliament?





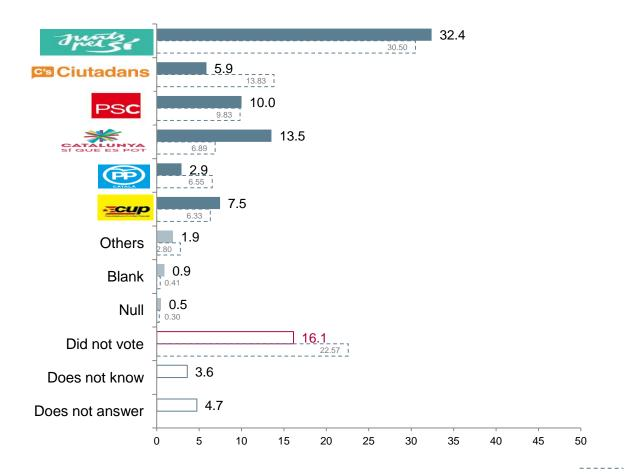




Elections to the Catalan Parliament: vote recall

Question 38b

Could you tell me what party or coalition did you vote for in the past elections of September the 27th to the Catalan Parliament?



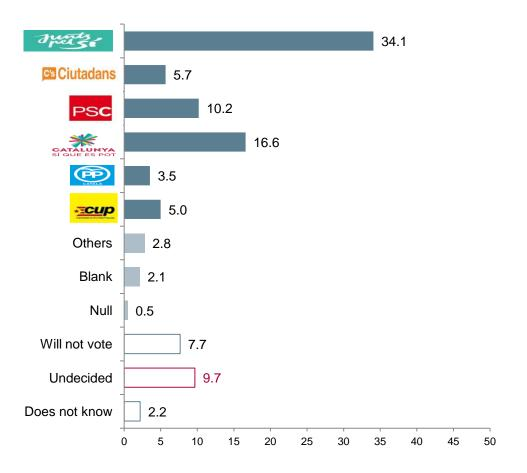




Elections to the Catalan Parliament: vote intention

Question 37

If elections to the Catalan Parliament were to be held tomorrow, what party or coalition would you vote for?



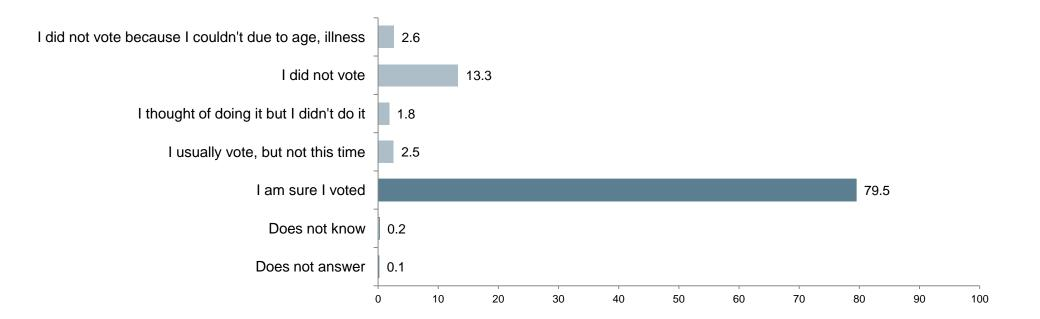




Elections to the Congreso de los Diputados: vote recall

Question 40a

Which of the following sentences better describes your situation in the last elections to the Congreso de los Diputados held in June the 26^{th} ?



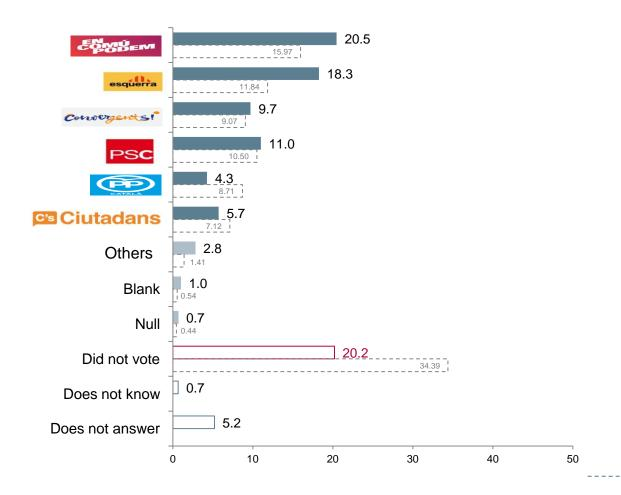




Elections to the Congreso de los Diputados: vote recall

Question 40

Could you tell me what party or coalition did you vote for in the last elections to the Congreso de los Diputados held in June the 26th ?



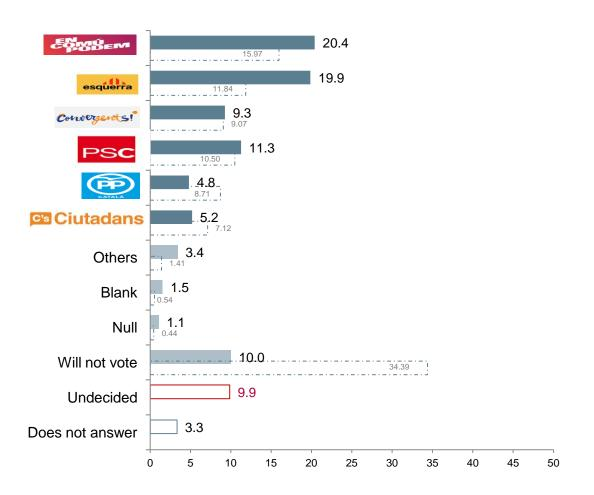




Elections to the Congreso de los Diputados: vote intention

Question 39

If elections to the Congreso de los Diputados were to be held tomorrow, what party or coalition would you vote for?





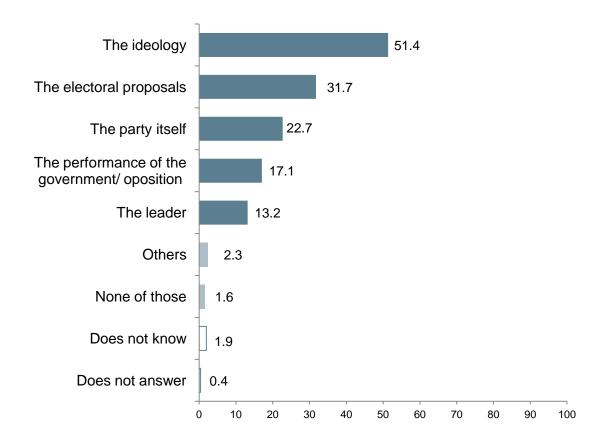


Elections to the Congreso de los Diputados: vote intention

Question 60

In this past election to the Congreso de los Diputados, which of the reasons that we show you now were more important to you when deciding which party to vote for?

(Base: voted in the las elections of June N=1,084; multiple response; %;)







Elections to the Congreso de los Diputados: vote intention

Question 60

In this past election to the Congreso de los Diputados, which of the reasons that we show you now were more important to you when deciding which party to vote for?

(Base: voted in the las elections of June N=1,084; multiple response; %;)

		Behavior during campaing by vote recall to the Congreso de los Diputados								
		COMÚ PODEM	esquerra	Convergents!	PS C	CATALA	Ciutadans			
The electoral proposals	31.7	46.6	23.4	19.2	24.8	20.3	53.5			
The ideology	51.4	46.9	66.1	48.6	49.1	32.8	36,0			
The performance of the gov./opp.	17.1	17.9	18.2	11.6	15.2	39.1	12.8			
The leader	13.2	11.1	11.7	20.5	10.9	12.5	22.1			
The party itself	22.7	13.4	24.1	33.6	33.3	23.4	15.1			
None of those	1.6	1.6	0.7	2.7	1.2	3.1	0.0			
Others	2.3	2.6	1.5	0.7	1.8	3.1	4.7			
Real base	1500	307	274	146	165	64	86			

^(*) Non-significant results



Cross-tabulation of vote recall and vote intention to the elections of the Parliament of Catalonia.

	[Vote recall	to the Cat	alan Parlia	ment 2015			
		Junts,	Cs Ciutadans	PS C	CATALUNYA SÍ QUE ES POT	CATALA	*ECUP CHARACTE CHART TOLD	Rest (*)	Did not vote	Dk/Na	Total
	Justs,	88.7	0.0	1.3	4.4	0.0	27.7	2.0	10.3	9.6	34.1
ent	<u>ടേ</u> Ciutadans	0.2	71.6	2.0	0.5	2.3	0.0	2.0	3.3	5.6	5.7
arliame	PSC	0.4	4.5	78.7	2.0	0.0	0.0	2.0	8.7	2.4	10.2
alan Pa	CATALUNYA SÍ QUE ES POT	1.9	3.4	3.3	82.3	0.0	8.9	2.0	17.4	9.6	16.6
o Cata	CATALA	0.0	5.7	0.0	0.5	79.5	0.0	2.0	3.3	2.4	3.5
ntion t	<u>∗ECUP</u>	0.8	0.0	0.0	0.5	0.0	54.5	0.0	2.9	1.6	5.0
Vote intention to Catalan Parliament	Rest (*)	1.4	2.3	1.3	2.5	4.5	0.9	70.0	7.8	6.4	5.4
))	Will not vote	1.6	3.4	3.3	2,0	9.1	2.7	12.0	30.2	7.2	7.7
	Dk/Na	4.9	9.1	10.0	5.4	4.5	5.4	8.0	16.1	55.2	11.9
	Total Real base (*) Others+null+blank	100,0 486	100,0 88	100,0 150	100,0 203	100,0 44	100,0 112	100,0 50	100,0 242	100,0 125	100,0 1500





Cross-tabulation of vote recall and vote intention to the elections of the Congreso de los Diputados.

				Vo	ote recall t	o the Congreso	de los Di	putados 20	16		
		EN COMÚ PODEM	esquerra	PS C	cdc	Ciutadans	(CATALA	Rest (*)	Did not vote	Dk/Na	Total
SO	COMÚ PODEM	83.1	1.1	1.8	0.0	0.0	0.0	4.5	13.9	0.0	20.4
Diputados	esquerra	3.6	89.4	0,0	6.8	0.0	0.0	1.5	8.9	4.5	19.9
de los D	PS C	2.6	0,0	83.0	0.7	2.3	1.6	0.0	6.3	1.1	11.3
eso de	cdc	0.0	0.4	1.2	81.5	0.0	0.0	1.5	4.6	2.3	9.3
Congreso	Ciutadans	0.0	0.0	0.6	0.0	70.9	3.1	1.5	4.0	1.1	5.2
	CATALA	0.3	0.0	1.2	0.7	2.3	87.5	0.0	3.3	0.0	4.8
Vote intention to the	Rest (*)	1.3	1.5	1.2	2.7	2.3	1.6	76.1	6.6	2.3	6.0
ote inte	Will not vote	2.3	1.5	2.4	0.7	10.5	4.7	4.5	36.3	10.2	10.0
) 	Dk/Na	6.8	6.2	8.5	6.8	11.6	1.6	10.4	16.2	78.4	13.2
	Total Real base (*) Others+null+blank	100,0 307	100,0 274	100,0 165	100,0 146	100,0 86	100,0 64	100,0 67	100,0 303	100,0 88	100,0 1500





Elections to the Catalan Parliament

BOP-2nd wave 2016

	Direct vote intention Vo	Vote estimate		Results 2015		
	(in %)	(in % over valid vote)	Sits estimate	%VV	sits	
Junts pel Sí	34.1	38.2	60-62	39.59	62	
C's	5.7	14.8	18-21	17.90	25	
PSC	10.2	12.8	16-17	12.72	16	
CSQP	16.6	16.8	20-22	8.94	11	
PP	3.5	8.8	11-12	8.49	11	
CUP	5.0	5.2	6-8	8.21	10	
Others	2.8	2.8		3.63		
Blank vote	2.1	0.6		0.53		
Null vote	0.5					
Abstention ("will not vote"+"cannot vote")	7.6					
Undecided	9.7		Part. 70%			
Does not answer	2.2					





Elections to the Congreso de los Diputados

BOP-2nd wave 2016

Centre

d'Estudis

d'Opinió

	Direct vote intention	Vote estimate		Result	s 2016
	(in %)	(in % over valid vote)	Sits estimate	%VV	sits
En Comú Podem	20.4	24.3	11-12	24.51	12
ERC	19.9	20.0	11-12	18.17	9
CDC	9.3	13.1	7-8	13.92	8
PSC	11.3	15.4	7-8	16.12	7
PP	4.8	12.0	5	13.36	6
Cs	5.2	11.2	4-5	10.93	5
Others	3.4	3.3		2.16	
Blank vote	1.5	0.7		0.84	
Null vote	1.1				
Abstention ("will not vote"+"cannot vote")	10.0				
Undecided	9.9		Part. 64%		
Does not answer	3.3				